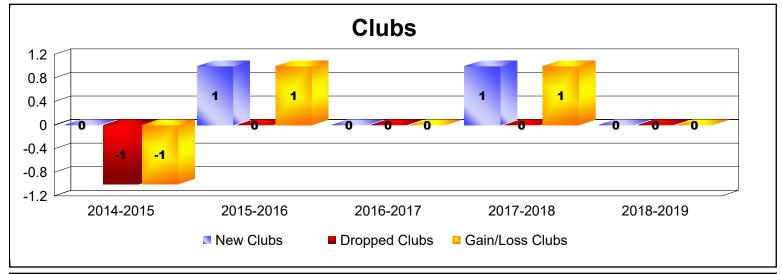
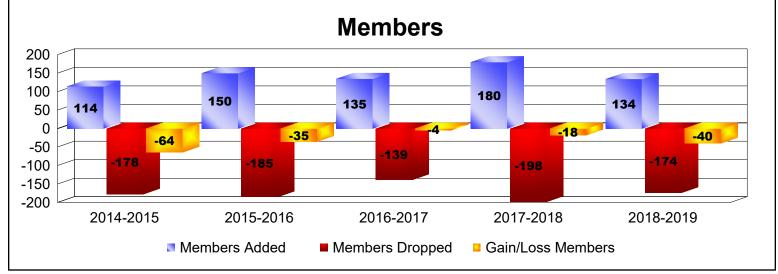
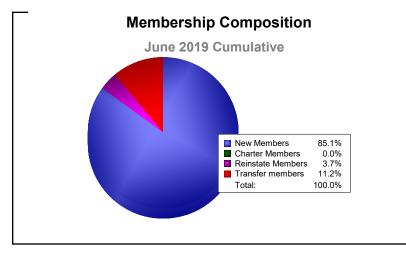
District 103 C

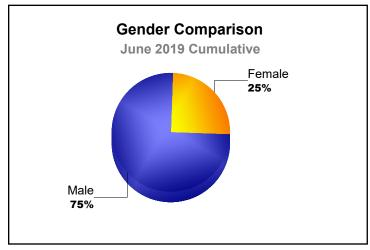
As of June 2019 Cumulative

Year	New Clubs	Dropped Clubs	Gain/ Loss Clubs	New Members	Charter Members	Reinstate Members	Transfer Members	Total Member Added	Total Members Dropped	Gain/ Loss Members
2014-2015	0	-1	-1	92	0	7	15	114	-178	-64
2015-2016	1	0	1	116	23	1	10	150	-185	-35
2016-2017	0	0	0	122	1	5	7	135	-139	-4
2017-2018	1	0	1	139	20	7	14	180	-198	-18
2018-2019	0	0	0	114	0	5	15	134	-174	-40
Average	0	0	0	117	9	5	12	143	-175	-32









MBR0065 Page 1 of 1 10/23/2019 1:29:17PM